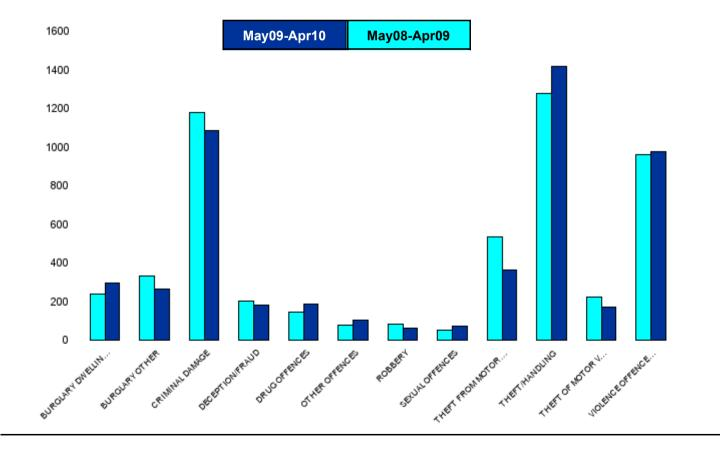
# **Kettering Town Forum Report**

### **Kettering Town Sector - Crime**

HO Group	No of Crimes (May09-Apr10)	No of Crimes (May08-Apr09)	+/- Crime	% Change
BURGLARY DWELLING	297	236	61	26%
BURGLARY OTHER	266	333	-67	-20%
CRIMINAL DAMAGE	1085	1179	-94	-8%
DECEPTION/FRAUD	181	204	-23	-11%
DRUG OFFENCES	184	144	40	28%
OTHER OFFENCES	103	79	24	30%
ROBBERY	61	85	-24	-28%
SEXUAL OFFENCES	71	53	18	34%
THEFT FROM MOTOR VEHICLES	361	533	-172	-32%
THEFT/HANDLING	1421	1276	145	11%
THEFT OF MOTOR VEHICLES	171	222	-51	-23%
VIOLENCE OFFENCES	976	959	17	2%
Sum:	5177	5303	-126	-2%

No of Cleared Up Crimes	Detection Rate (Past 12 Months)
57	19%
22	8%
151	14%
60	33%
176	96%
81	79%
20	33%
18	25%
27	7%
472	33%
20	12%
438	45%
1542	30%

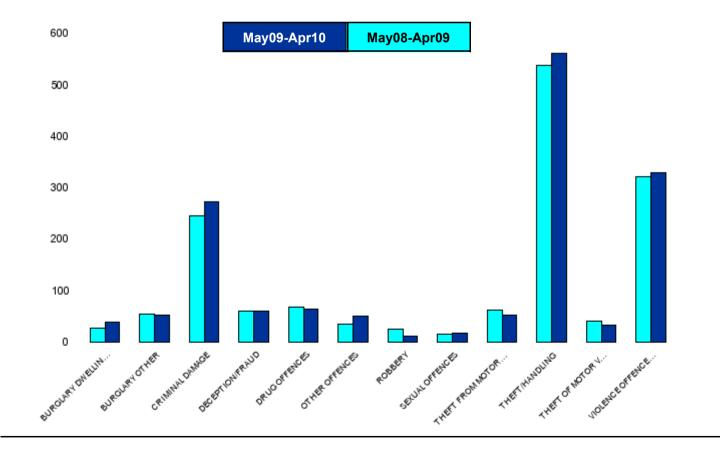


# **Kettering Town Forum Report**

### **NK01 William Knibb - Crime**

HO Group	No of Crimes (May09-Apr10)	No of Crimes (May08-Apr09)	+/- Crime	% Change
BURGLARY DWELLING	39	27	12	44%
BURGLARY OTHER	52	55	-3	-5%
CRIMINAL DAMAGE	272	246	26	11%
DECEPTION/FRAUD	61	60	1	2%
DRUG OFFENCES	64	68	-4	-6%
OTHER OFFENCES	51	35	16	46%
ROBBERY	12	25	-13	-52%
SEXUAL OFFENCES	17	15	2	13%
THEFT FROM MOTOR VEHICLES	52	62	-10	-16%
THEFT/HANDLING	561	538	23	4%
THEFT OF MOTOR VEHICLES	33	41	-8	-20%
VIOLENCE OFFENCES	330	322	8	2%
Sum:	1544	1494	50	3%

No of Cleared Up Crimes	Detection Rate (Past 12 Months)
7	18%
11	21%
45	17%
28	46%
55	86%
38	75%
3	25%
7	41%
6	12%
254	45%
4	12%
154	47%
612	40%

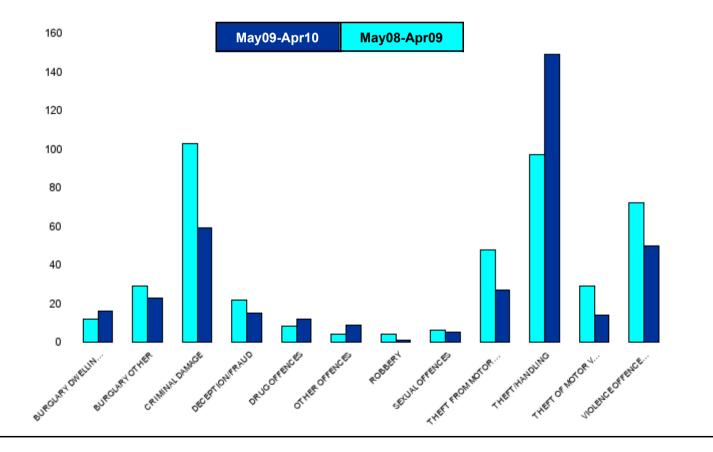


# **Kettering Town Forum Report**

### **NK02 Northfield - Crime**

HO Group	No of Crimes (May09-Apr10)	No of Crimes (May08-Apr09)	+/- Crime	% Change
BURGLARY DWELLING	16	12	4	33%
BURGLARY OTHER	23	29	-6	-21%
CRIMINAL DAMAGE	59	103	-44	-43%
DECEPTION/FRAUD	15	22	-7	-32%
DRUG OFFENCES	12	8	4	50%
OTHER OFFENCES	9	4	5	125%
ROBBERY	1	4	-3	-75%
SEXUAL OFFENCES	5	6	-1	-17%
THEFT FROM MOTOR VEHICLES	27	48	-21	-44%
THEFT/HANDLING	149	97	52	54%
THEFT OF MOTOR VEHICLES	14	29	-15	-52%
VIOLENCE OFFENCES	50	72	-22	-31%
Sum:	380	434	-54	-12%

No of Cleared Up Crimes	Detection Rate (Past 12 Months)
0	0%
1	4%
11	19%
8	53%
12	100%
7	78%
0	0%
2	40%
0	0%
61	41%
3	21%
23	46%
128	34%

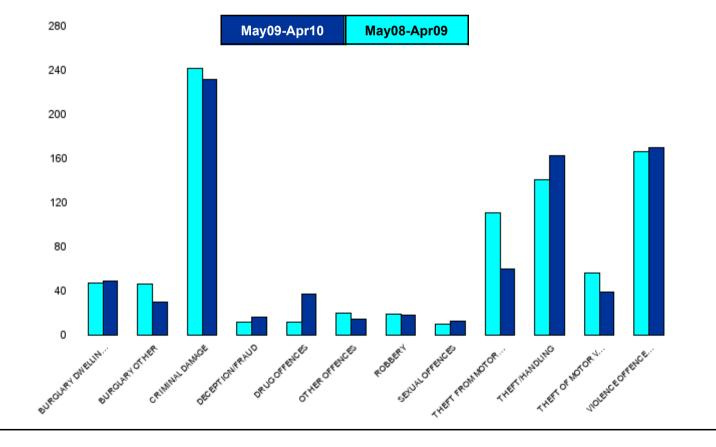


# **Kettering Town Forum Report**

### NK03 All Saints - Crime

HO Group	No of Crimes (May09-Apr10)	No of Crimes (May08-Apr09)	+/- Crime	% Change
BURGLARY DWELLING	49	47	2	4%
BURGLARY OTHER	30	46	-16	-35%
CRIMINAL DAMAGE	232	242	-10	-4%
DECEPTION/FRAUD	16	12	4	33%
DRUG OFFENCES	37	12	25	208%
OTHER OFFENCES	14	20	-6	-30%
ROBBERY	18	19	-1	-5%
SEXUAL OFFENCES	13	10	3	30%
THEFT FROM MOTOR VEHICLES	60	111	-51	-46%
THEFT/HANDLING	163	141	22	16%
THEFT OF MOTOR VEHICLES	39	56	-17	-30%
VIOLENCE OFFENCES	170	166	4	2%
Sum:	841	882	-41	-5%

No of Cleared Up Crimes	Detection Rate (Past 12 Months)
16	33%
1	3%
27	12%
4	25%
35	95%
14	100%
4	22%
1	8%
2	3%
60	37%
2	5%
70	41%
236	28%

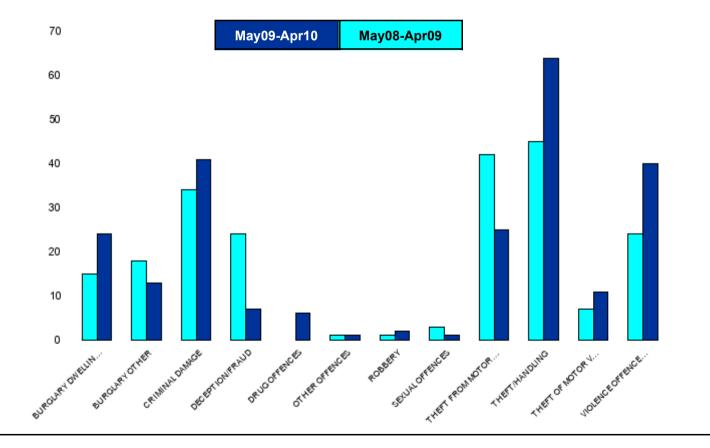


# **Kettering Town Forum Report**

### **NK04 Brambleside - Crime**

HO Group	No of Crimes (May09-Apr10)	No of Crimes (May08-Apr09)	+/- Crime	% Change
BURGLARY DWELLING	24	15	9	60%
BURGLARY OTHER	13	18	-5	-28%
CRIMINAL DAMAGE	41	34	7	21%
DECEPTION/FRAUD	7	24	-17	-71%
DRUG OFFENCES	6	0	6	#DIV/0
OTHER OFFENCES	1	1	0	0%
ROBBERY	2	1	1	100%
SEXUAL OFFENCES	1	3	-2	-67%
THEFT FROM MOTOR VEHICLES	25	42	-17	-40%
THEFT/HANDLING	64	45	19	42%
THEFT OF MOTOR VEHICLES	11	7	4	57%
VIOLENCE OFFENCES	40	24	16	67%
Sum:	235	214	21	10%

No of Cleared Up Crimes	Detection Rate (Past 12 Months)
5	21%
0	0%
3	7%
1	14%
6	100%
0	0%
0	0%
0	0%
0	0%
12	19%
1	9%
14	35%
42	18%

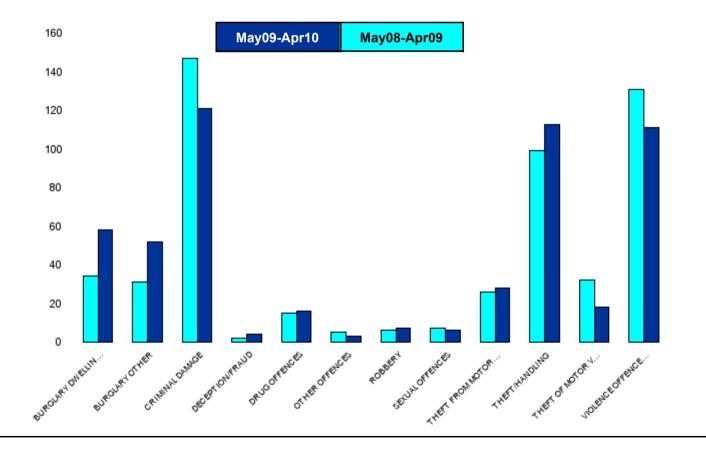


# **Kettering Town Forum Report**

#### **NK05 Avondale Grange - Crime**

HO Group	No of Crimes (May09-Apr10)	No of Crimes (May08-Apr09)	+/- Crime	% Change
BURGLARY DWELLING	58	34	24	71%
BURGLARY OTHER	52	31	21	68%
CRIMINAL DAMAGE	121	147	-26	-18%
DECEPTION/FRAUD	4	2	2	100%
DRUG OFFENCES	16	15	1	7%
OTHER OFFENCES	3	5	-2	-40%
ROBBERY	7	6	1	17%
SEXUAL OFFENCES	6	7	-1	-14%
THEFT FROM MOTOR VEHICLES	28	26	2	8%
THEFT/HANDLING	113	99	14	14%
THEFT OF MOTOR VEHICLES	18	32	-14	-44%
VIOLENCE OFFENCES	111	131	-20	-15%
Sum:	537	535	2	0%

No of Cleared Up Crimes	Detection Rate (Past 12 Months)
14	24%
2	4%
15	12%
2	50%
14	88%
3	100%
4	57%
2	33%
3	11%
32	28%
4	22%
59	53%
154	29%

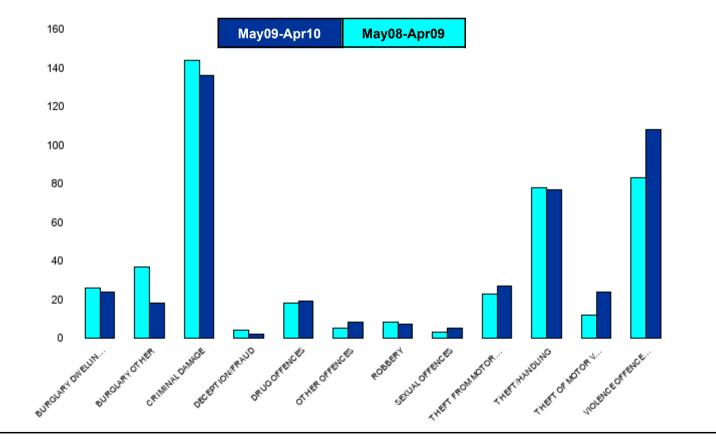


# **Kettering Town Forum Report**

### **NK06 Pipers Hill - Crime**

HO Group	No of Crimes (May09-Apr10)	No of Crimes (May08-Apr09)	+/- Crime	% Change
BURGLARY DWELLING	24	26	-2	-8%
BURGLARY OTHER	18	37	-19	-51%
CRIMINAL DAMAGE	136	144	-8	-6%
DECEPTION/FRAUD	2	4	-2	-50%
DRUG OFFENCES	19	18	1	6%
OTHER OFFENCES	8	5	3	60%
ROBBERY	7	8	-1	-13%
SEXUAL OFFENCES	5	3	2	67%
THEFT FROM MOTOR VEHICLES	27	23	4	17%
THEFT/HANDLING	77	78	-1	-1%
THEFT OF MOTOR VEHICLES	24	12	12	100%
VIOLENCE OFFENCES	108	83	25	30%
Sum:	455	441	14	3%

No of Cleared Up Crimes	Detection Rate (Past 12 Months)
4	17%
0	0%
29	21%
0	0%
21	111%
6	75%
1	14%
1	20%
0	0%
6	8%
1	4%
46	43%
115	25%

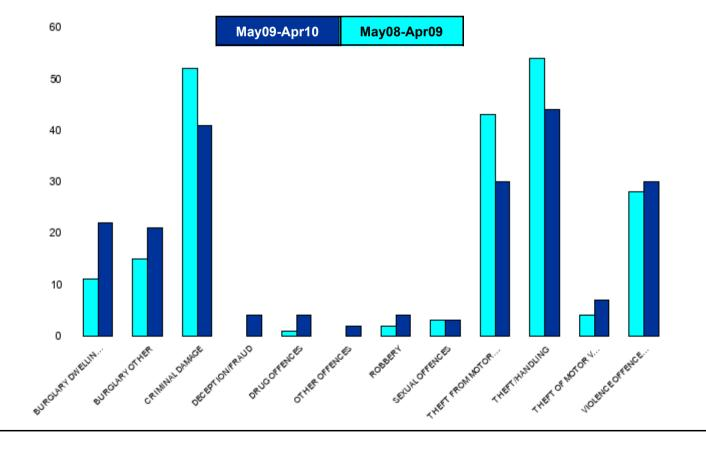


## **Kettering Town Forum Report**

#### **NK07 Ise Lodge - Crime**

HO Group	No of Crimes (May09-Apr10)	No of Crimes (May08-Apr09)	+/- Crime	% Change
BURGLARY DWELLING	22	11	11	100%
BURGLARY OTHER	21	15	6	40%
CRIMINAL DAMAGE	41	52	-11	-21%
DECEPTION/FRAUD	4	0	4	#DIV/0
DRUG OFFENCES	4	1	3	300%
OTHER OFFENCES	2	0	2	#DIV/0
ROBBERY	4	2	2	100%
SEXUAL OFFENCES	3	3	0	0%
THEFT FROM MOTOR VEHICLES	30	43	-13	-30%
THEFT/HANDLING	44	54	-10	-19%
THEFT OF MOTOR VEHICLES	7	4	3	75%
VIOLENCE OFFENCES	30	28	2	7%
Sum:	212	213	-1	-0%

No of Cleared Up Crimes	Detection Rate (Past 12 Months)
0	0%
1	5%
6	15%
1	25%
4	100%
2	100%
3	75%
1	33%
0	0%
9	20%
0	0%
15	50%
42	20%

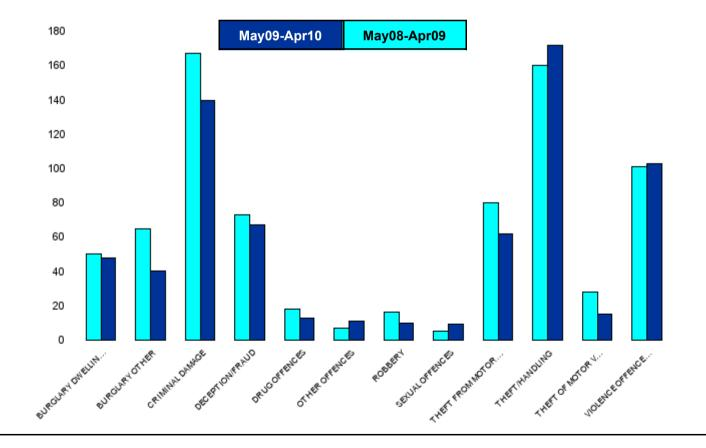


# **Kettering Town Forum Report**

#### NK08 St Michaels & Wicksteed - Crime

HO Group	No of Crimes (May09-Apr10)	No of Crimes (May08-Apr09)	+/- Crime	% Change
BURGLARY DWELLING	48	50	-2	-4%
BURGLARY OTHER	40	65	-25	-38%
CRIMINAL DAMAGE	140	167	-27	-16%
DECEPTION/FRAUD	67	73	-6	-8%
DRUG OFFENCES	13	18	-5	-28%
OTHER OFFENCES	11	7	4	57%
ROBBERY	10	16	-6	-38%
SEXUAL OFFENCES	9	5	4	80%
THEFT FROM MOTOR VEHICLES	62	80	-18	-23%
THEFT/HANDLING	172	160	12	8%
THEFT OF MOTOR VEHICLES	15	28	-13	-46%
VIOLENCE OFFENCES	103	101	2	2%
Sum:	690	770	-80	-10%

No of Cleared Up Crimes	Detection Rate (Past 12 Months)
9	19%
5	13%
9	6%
12	18%
17	131%
8	73%
5	50%
4	44%
7	11%
31	18%
3	20%
48	47%
158	23%

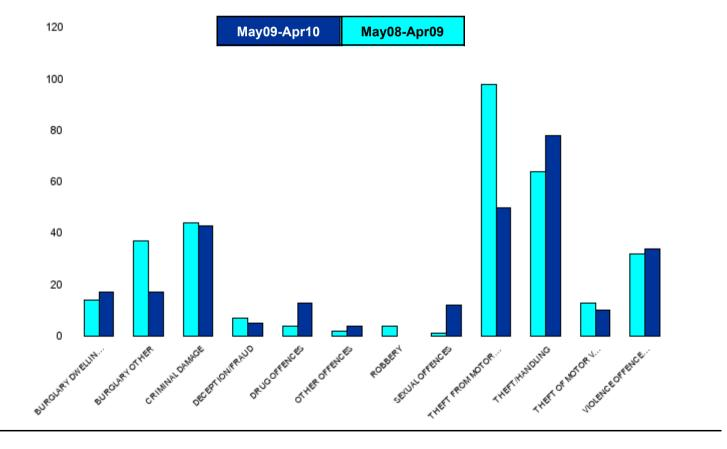


## **Kettering Town Forum Report**

#### **NK09 St Peters - Crime**

HO Group	No of Crimes (May09-Apr10)	No of Crimes (May08-Apr09)	+/- Crime	% Change
BURGLARY DWELLING	17	14	3	21%
BURGLARY OTHER	17	37	-20	-54%
CRIMINAL DAMAGE	43	44	-1	-2%
DECEPTION/FRAUD	5	7	-2	-29%
DRUG OFFENCES	13	4	9	225%
OTHER OFFENCES	4	2	2	100%
ROBBERY	0	4	-4	-100%
SEXUAL OFFENCES	12	1	11	1100%
THEFT FROM MOTOR VEHICLES	50	98	-48	-49%
THEFT/HANDLING	78	64	14	22%
THEFT OF MOTOR VEHICLES	10	13	-3	-23%
VIOLENCE OFFENCES	34	32	2	6%
Sum:	283	320	-37	-12%

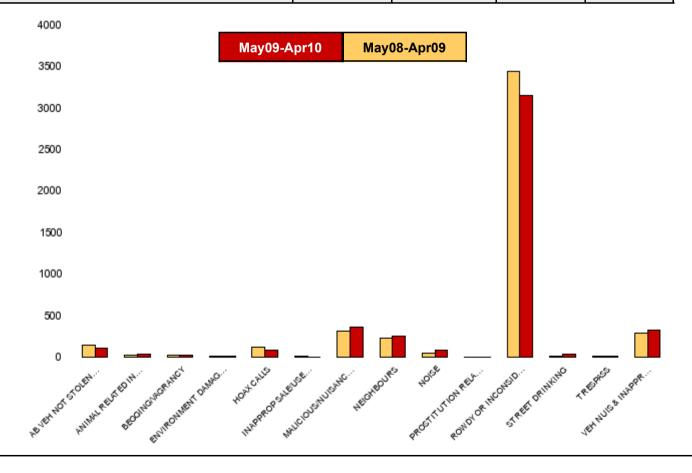
No of Cleared Up Crimes	Detection Rate (Past 12 Months)
2	12%
1	6%
6	14%
4	80%
12	92%
3	75%
0	0%
0	0%
9	18%
7	9%
2	20%
9	26%
55	19%



## **Kettering Town Forum Report**

#### **Kettering Town Sector - ASB**

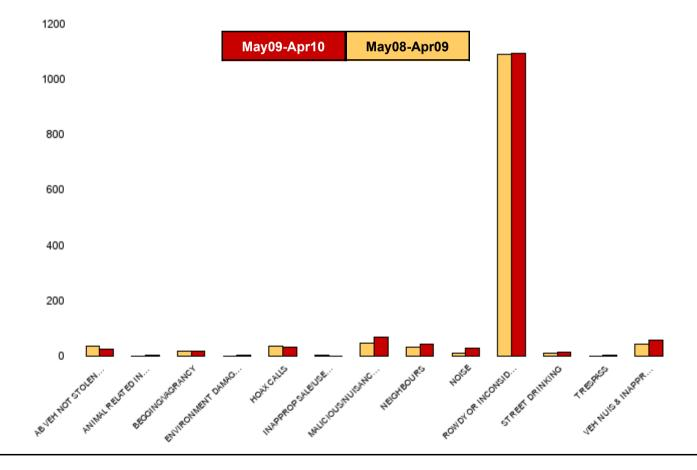
NSIR Closing Category Desc	No of Incidents (May09-Apr10)	No of Incidents (May08-Apr09)	+/- Incidents	% Change Incidents
AB VEH NOT STOLEN/OBSTRUCT	105	152	-47	-31%
ANIMAL RELATED INC ANTI-SOCIAL	37	31	6	19%
BEGGING/VAGRANCY	27	24	3	13%
ENVIRONMENT DAMAGE OR LITTER	17	9	8	89%
HOAX CALLS	89	118	-29	-25%
INAPPROP SALE/USE FIREWORKS	7	19	-12	-63%
MALICIOUS/NUISANCE COMMS	368	317	51	16%
NEIGHBOURS	254	227	27	12%
NOISE	91	45	46	102%
PROSTITUTION RELATED ACTIVITY	3	1	2	200%
ROWDY OR INCONSIDERATE BEHAV	3155	3442	-287	-8%
STREET DRINKING	39	19	20	105%
TRESPASS	11	9	2	22%
VEH NUIS & INAPPROP VEH USE	332	295	37	13%
Sum:	4535	4708	-173	-4%



## **Kettering Town Forum Report**

#### **NK01 William Knibb - ASB**

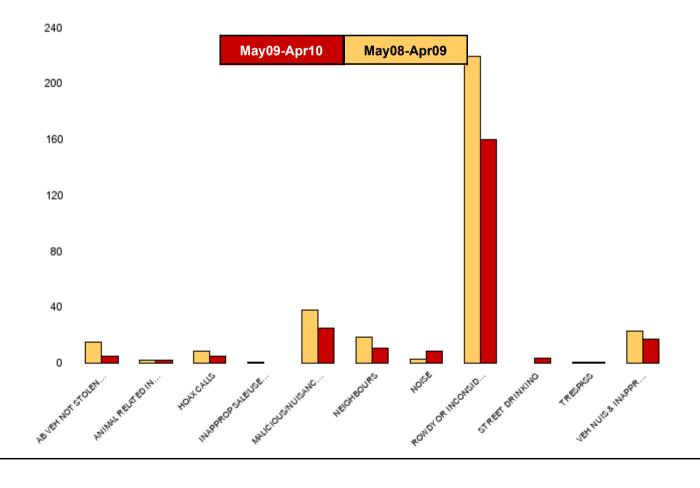
NSIR Closing Category Desc	No of Incidents (May09-Apr10)	No of Incidents (May08-Apr09)	+/- Incidents	% Change Incidents
AB VEH NOT STOLEN/OBSTRUCT	27	35	-8	-23%
ANIMAL RELATED INC ANTI-SOCIAL	3	2	1	50%
BEGGING/VAGRANCY	20	20	0	0%
ENVIRONMENT DAMAGE OR LITTER	4	1	3	300%
HOAX CALLS	34	35	-1	-3%
INAPPROP SALE/USE FIREWORKS	1	5	-4	-80%
MALICIOUS/NUISANCE COMMS	69	47	22	47%
NEIGHBOURS	44	32	12	38%
NOISE	28	10	18	180%
ROWDY OR INCONSIDERATE BEHAV	1095	1092	3	0%
STREET DRINKING	15	11	4	36%
TRESPASS	3	2	1	50%
VEH NUIS & INAPPROP VEH USE	60	45	15	33%
Sum:	1403	1337	66	5%



# **Kettering Town Forum Report**

### **NK02 Northfield - ASB**

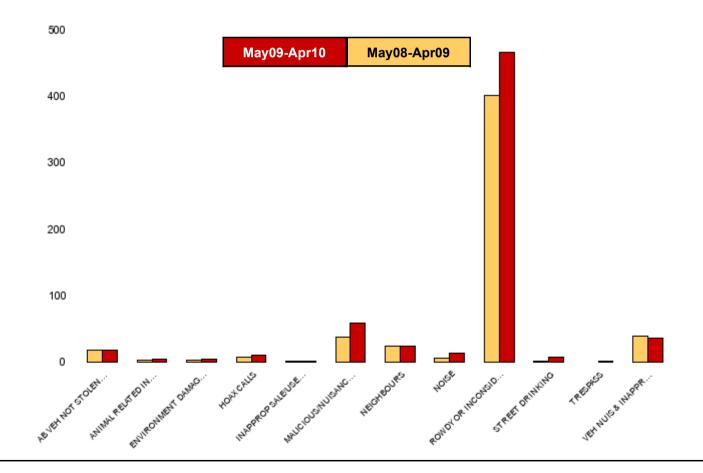
NSIR Closing Category Desc	No of Incidents (May09-Apr10)	No of Incidents (May08-Apr09)	+/- Incidents	% Change Incidents
AB VEH NOT STOLEN/OBSTRUCT	5	15	-10	-67%
ANIMAL RELATED INC ANTI-SOCIAL	2	2	0	0%
HOAX CALLS	5	9	-4	-44%
INAPPROP SALE/USE FIREWORKS	0	1	-1	-100%
MALICIOUS/NUISANCE COMMS	25	38	-13	-34%
NEIGHBOURS	11	19	-8	-42%
NOISE	9	3	6	200%
ROWDY OR INCONSIDERATE BEHAV	160	220	-60	-27%
STREET DRINKING	4	0	4	0%
TRESPASS	1	1	0	0%
VEH NUIS & INAPPROP VEH USE	17	23	-6	-26%
Sum:	239	331	-92	-28%



# **Kettering Town Forum Report**

#### **NK03 All Saints - ASB**

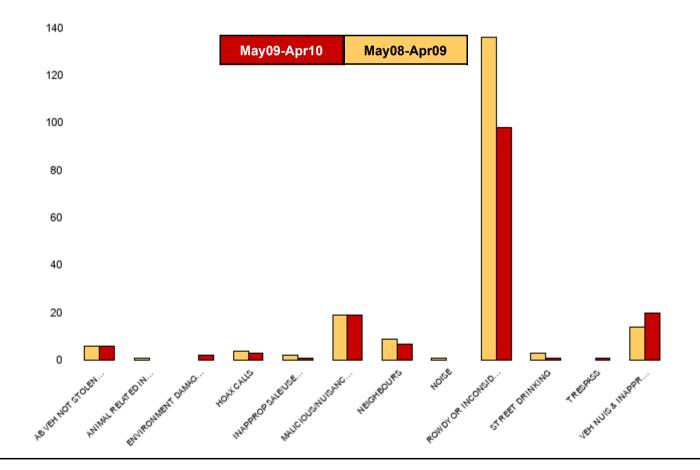
NSIR Closing Category Desc	No of Incidents (May09-Apr10)	No of Incidents (May08-Apr09)	+/- Incidents	% Change Incidents
AB VEH NOT STOLEN/OBSTRUCT	18	18	0	0%
ANIMAL RELATED INC ANTI-SOCIAL	5	3	2	67%
ENVIRONMENT DAMAGE OR LITTER	5	3	2	67%
HOAX CALLS	10	8	2	25%
INAPPROP SALE/USE FIREWORKS	1	1	0	0%
MALICIOUS/NUISANCE COMMS	59	38	21	55%
NEIGHBOURS	25	25	0	0%
NOISE	13	6	7	117%
ROWDY OR INCONSIDERATE BEHAV	466	402	64	16%
STREET DRINKING	7	1	6	600%
TRESPASS	2	0	2	0%
VEH NUIS & INAPPROP VEH USE	36	39	-3	-8%
Sum:	647	544	103	19%



# **Kettering Town Forum Report**

#### NK04 Brambleside - ASB

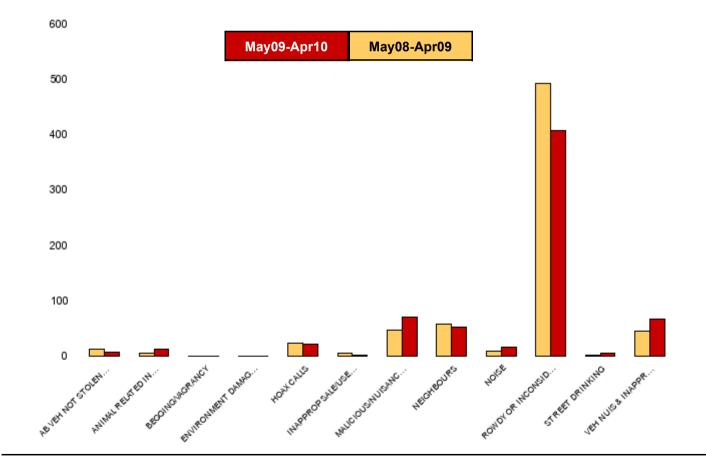
NSIR Closing Category Desc	No of Incidents (May09-Apr10)	No of Incidents (May08-Apr09)	+/- Incidents	% Change Incidents
AB VEH NOT STOLEN/OBSTRUCT	6	6	0	0%
ANIMAL RELATED INC ANTI-SOCIAL	0	1	-1	-100%
ENVIRONMENT DAMAGE OR LITTER	2	0	2	0%
HOAX CALLS	3	4	-1	-25%
INAPPROP SALE/USE FIREWORKS	1	2	-1	-50%
MALICIOUS/NUISANCE COMMS	19	19	0	0%
NEIGHBOURS	7	9	-2	-22%
NOISE	0	1	-1	-100%
ROWDY OR INCONSIDERATE BEHAV	98	136	-38	-28%
STREET DRINKING	1	3	-2	-67%
TRESPASS	1	0	1	0%
VEH NUIS & INAPPROP VEH USE	20	14	6	43%
Sum:	158	195	-37	-19%



## **Kettering Town Forum Report**

#### **NK05 Avondale Grange - ASB**

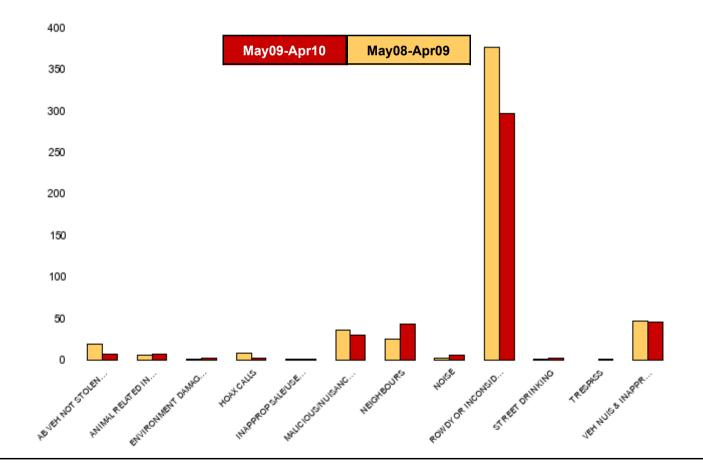
NSIR Closing Category Desc	No of Incidents (May09-Apr10)	No of Incidents (May08-Apr09)	+/- Incidents	% Change Incidents
AB VEH NOT STOLEN/OBSTRUCT	8	13	-5	-38%
ANIMAL RELATED INC ANTI-SOCIAL	12	6	6	100%
BEGGING/VAGRANCY	1	1	0	0%
ENVIRONMENT DAMAGE OR LITTER	1	1	0	0%
HOAX CALLS	22	24	-2	-8%
INAPPROP SALE/USE FIREWORKS	2	5	-3	-60%
MALICIOUS/NUISANCE COMMS	70	48	22	46%
NEIGHBOURS	53	59	-6	-10%
NOISE	16	9	7	78%
ROWDY OR INCONSIDERATE BEHAV	408	492	-84	-17%
STREET DRINKING	5	2	3	150%
VEH NUIS & INAPPROP VEH USE	67	46	21	46%
Sum:	665	706	-41	-6%



## **Kettering Town Forum Report**

## NK06 Pipers Hill - ASB

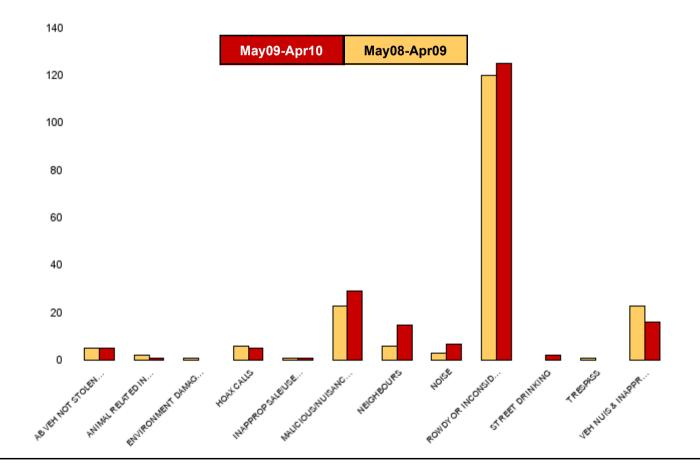
NSIR Closing Category Desc	No of Incidents (May09-Apr10)	No of Incidents (May08-Apr09)	+/- Incidents	% Change Incidents
AB VEH NOT STOLEN/OBSTRUCT	7	20	-13	-65%
ANIMAL RELATED INC ANTI-SOCIAL	7	6	1	17%
ENVIRONMENT DAMAGE OR LITTER	3	1	2	200%
HOAX CALLS	2	9	-7	-78%
INAPPROP SALE/USE FIREWORKS	1	1	0	0%
MALICIOUS/NUISANCE COMMS	30	36	-6	-17%
NEIGHBOURS	44	25	19	76%
NOISE	6	2	4	200%
ROWDY OR INCONSIDERATE BEHAV	297	377	-80	-21%
STREET DRINKING	3	1	2	200%
TRESPASS	1	0	1	0%
VEH NUIS & INAPPROP VEH USE	46	47	-1	-2%
Sum:	447	525	-78	-15%



## **Kettering Town Forum Report**

### NK07 Ise Lodge - ASB

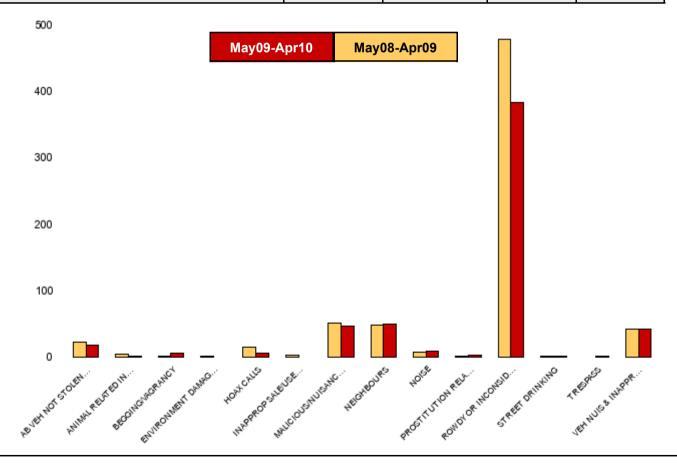
NSIR Closing Category Desc	No of Incidents (May09-Apr10)	No of Incidents (May08-Apr09)	+/- Incidents	% Change Incidents
AB VEH NOT STOLEN/OBSTRUCT	5	5	0	0%
ANIMAL RELATED INC ANTI-SOCIAL	1	2	-1	-50%
ENVIRONMENT DAMAGE OR LITTER	0	1	-1	-100%
HOAX CALLS	5	6	-1	-17%
INAPPROP SALE/USE FIREWORKS	1	1	0	0%
MALICIOUS/NUISANCE COMMS	29	23	6	26%
NEIGHBOURS	15	6	9	150%
NOISE	7	3	4	133%
ROWDY OR INCONSIDERATE BEHAV	125	120	5	4%
STREET DRINKING	2	0	2	0%
TRESPASS	0	1	-1	-100%
VEH NUIS & INAPPROP VEH USE	16	23	-7	-30%
Sum:	206	191	15	8%



## **Kettering Town Forum Report**

### NK08 St Michaels & Wicksteed - ASB

NSIR Closing Category Desc	No of Incidents (May09-Apr10)	No of Incidents (May08-Apr09)	+/- Incidents	% Change Incidents
AB VEH NOT STOLEN/OBSTRUCT	19	23	-4	-17%
ANIMAL RELATED INC ANTI-SOCIAL	2	5	-3	-60%
BEGGING/VAGRANCY	6	2	4	200%
ENVIRONMENT DAMAGE OR LITTER	0	1	-1	-100%
HOAX CALLS	6	16	-10	-63%
INAPPROP SALE/USE FIREWORKS	0	3	-3	-100%
MALICIOUS/NUISANCE COMMS	47	51	-4	-8%
NEIGHBOURS	50	48	2	4%
NOISE	9	8	1	13%
PROSTITUTION RELATED ACTIVITY	3	1	2	200%
ROWDY OR INCONSIDERATE BEHAV	383	478	-95	-20%
STREET DRINKING	1	1	0	0%
TRESPASS	2	0	2	0%
VEH NUIS & INAPPROP VEH USE	43	43	0	0%
Sum:	571	680	-109	-16%



# **Kettering Town Forum Report**

#### NK09 St Peters - ASB

NSIR Closing Category Desc	No of Incidents (May09-Apr10)	No of Incidents (May08-Apr09)	+/- Incidents	% Change Incidents
AB VEH NOT STOLEN/OBSTRUCT	10	17	-7	-41%
ANIMAL RELATED INC ANTI-SOCIAL	5	4	1	25%
BEGGING/VAGRANCY	0	1	-1	-100%
ENVIRONMENT DAMAGE OR LITTER	2	1	1	100%
HOAX CALLS	2	7	-5	-71%
MALICIOUS/NUISANCE COMMS	20	17	3	18%
NEIGHBOURS	5	4	1	25%
NOISE	3	3	0	0%
ROWDY OR INCONSIDERATE BEHAV	123	125	-2	-2%
STREET DRINKING	1	0	1	0%
TRESPASS	1	5	-4	-80%
VEH NUIS & INAPPROP VEH USE	27	15	12	80%
Sum:	199	199	0	0%

