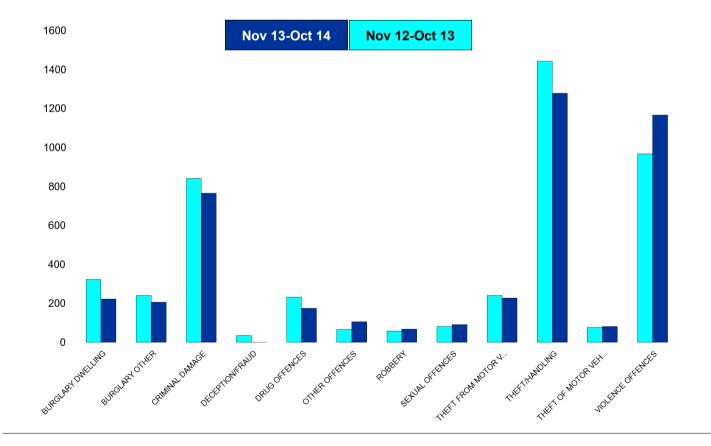
Kettering Town Forum Report

Kettering Town SCT - Crime

HO Group	No of Crimes (Nov 13-Oct 14)	No of Crimes (Nov 12-Oct 13)	+/- Crime	% Change
BURGLARY DWELLING	223	323	-100	-31%
BURGLARY OTHER	206	241	-35	-15%
CRIMINAL DAMAGE	765	841	-76	-9%
DECEPTION/FRAUD	1	35	-34	-97%
DRUG OFFENCES	175	232	-57	-25%
OTHER OFFENCES	105	66	39	59%
ROBBERY	68	57	11	19%
SEXUAL OFFENCES	91	80	11	14%
THEFT FROM MOTOR VEHICLES	227	240	-13	-5%
THEFT/HANDLING	1279	1443	-164	-11%
THEFT OF MOTOR VEHICLES	80	76	4	5%
VIOLENCE OFFENCES	1166	968	198	20%
Sum:	4386	4602	-216	-5%

No of Resolved Outcome Crimes	Detection Rate (Past 12 Months)
24	11%
15	7%
141	18%
3	300%
152	87%
66	63%
24	35%
20	22%
13	6%
439	34%
18	23%
409	35%
1324	30%

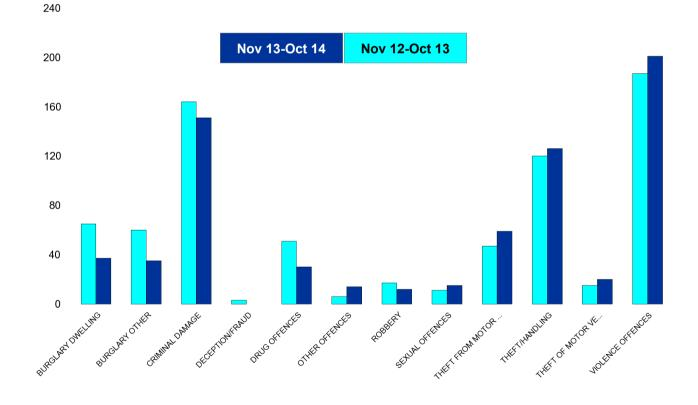


Kettering Town Forum Report

All Saints

HO Group	No of Crimes (Nov 13-Oct 14)	No of Crimes (Nov 12-Oct 13)	+/- Crime	% Change
BURGLARY DWELLING	37	65	-28	-43%
BURGLARY OTHER	35	60	-25	-42%
CRIMINAL DAMAGE	151	164	-13	-8%
DECEPTION/FRAUD	0	3	-3	-100%
DRUG OFFENCES	30	51	-21	-41%
OTHER OFFENCES	14	6	8	133%
ROBBERY	12	17	-5	-29%
SEXUAL OFFENCES	15	11	4	36%
THEFT FROM MOTOR VEHICLES	59	47	12	26%
THEFT/HANDLING	126	120	6	5%
THEFT OF MOTOR VEHICLES	20	15	5	33%
VIOLENCE OFFENCES	201	187	14	7%
Sum:	700	746	-46	-6%

No of Resolved Outcome Crimes	Detection Rate (Past 12 Months)
6	16%
2	6%
21	14%
0	0%
26	87%
10	71%
3	25%
5	33%
2	3%
35	28%
8	40%
62	31%
180	26%

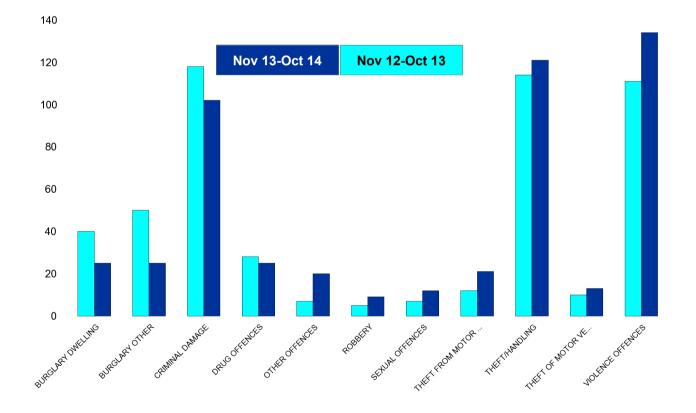


Kettering Town Forum Report

Avondale Grange

HO Group	No of Crimes (Nov 13-Oct 14)	No of Crimes (Nov 12-Oct 13)	+/- Crime	% Change
BURGLARY DWELLING	25	40	-15	-38%
BURGLARY OTHER	25	50	-25	-50%
CRIMINAL DAMAGE	102	118	-16	-14%
DRUG OFFENCES	25	28	-3	-11%
OTHER OFFENCES	20	7	13	186%
ROBBERY	9	5	4	80%
SEXUAL OFFENCES	12	7	5	71%
THEFT FROM MOTOR VEHICLES	21	12	9	75%
THEFT/HANDLING	121	114	7	6%
THEFT OF MOTOR VEHICLES	13	10	3	30%
VIOLENCE OFFENCES	134	111	23	21%
Sum:	507	502	5	1%

No of Resolved Outcome Crimes	Detection Rate (Past 12 Months)
5	20%
3	12%
18	18%
18	72%
10	50%
3	33%
0	0%
3	14%
49	40%
1	8%
45	34%
155	31%

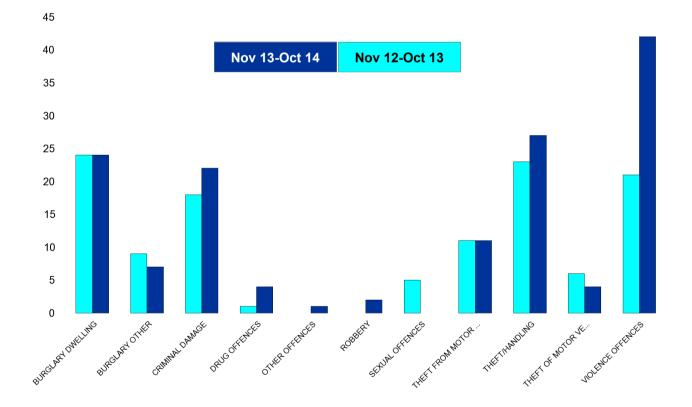


Kettering Town Forum Report

Brambleside

HO Group	No of Crimes (Nov 13-Oct 14)	No of Crimes (Nov 12-Oct 13)	+/- Crime	% Change
BURGLARY DWELLING	24	24	0	0%
BURGLARY OTHER	7	9	-2	-22%
CRIMINAL DAMAGE	22	18	4	22%
DRUG OFFENCES	4	1	3	300%
OTHER OFFENCES	1	0	1	0%
ROBBERY	2	0	2	0%
SEXUAL OFFENCES	0	5	-5	-100%
THEFT FROM MOTOR VEHICLES	11	11	0	0%
THEFT/HANDLING	27	23	4	17%
THEFT OF MOTOR VEHICLES	4	6	-2	-33%
VIOLENCE OFFENCES	42	21	21	100%
Sum:	144	118	26	22%

No of Resolved Outcome Crimes	Detection Rate (Past 12 Months)
0	0%
0	0%
2	9%
2	50%
0	0%
2	100%
2	0%
0	0%
8	30%
0	0%
13	31%
29	20%

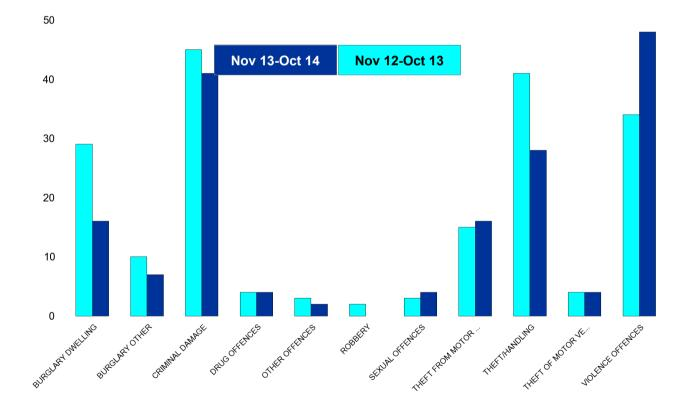


Kettering Town Forum Report

Ise Lodge

HO Group	No of Crimes (Nov 13-Oct 14)	No of Crimes (Nov 12-Oct 13)	+/- Crime	% Change
BURGLARY DWELLING	16	29	-13	-45%
BURGLARY OTHER	7	10	-3	-30%
CRIMINAL DAMAGE	41	45	-4	-9%
DRUG OFFENCES	4	4	0	0%
OTHER OFFENCES	2	3	-1	-33%
ROBBERY	0	2	-2	-100%
SEXUAL OFFENCES	4	3	1	33%
THEFT FROM MOTOR VEHICLES	16	15	1	7%
THEFT/HANDLING	28	41	-13	-32%
THEFT OF MOTOR VEHICLES	4	4	0	0%
VIOLENCE OFFENCES	48	34	14	41%
Sum:	170	190	-20	-11%

No of Resolved Outcome Crimes	Detection Rate (Past 12 Months)
1	6%
0	0%
4	10%
4	100%
0	0%
0	0%
0	0%
0	0%
6	21%
0	0%
15	31%
30	18%

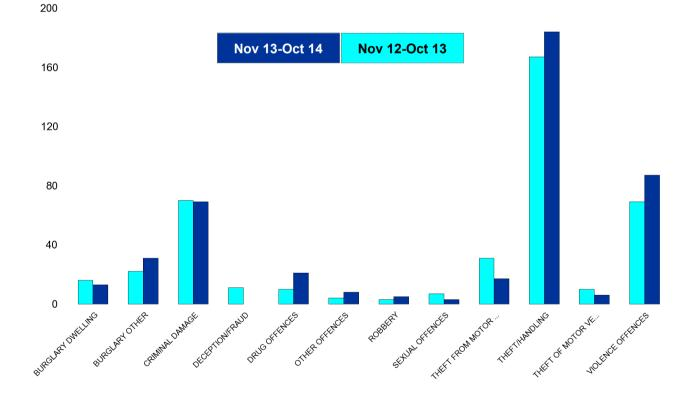


Kettering Town Forum Report

Northfield

HO Group	No of Crimes (Nov 13-Oct 14)	No of Crimes (Nov 12-Oct 13)	+/- Crime	% Change
BURGLARY DWELLING	13	16	-3	-19%
BURGLARY OTHER	31	22	9	41%
CRIMINAL DAMAGE	69	70	-1	-1%
DECEPTION/FRAUD	0	11	-11	-100%
DRUG OFFENCES	21	10	11	110%
OTHER OFFENCES	8	4	4	100%
ROBBERY	5	3	2	67%
SEXUAL OFFENCES	3	7	-4	-57%
THEFT FROM MOTOR VEHICLES	17	31	-14	-45%
THEFT/HANDLING	184	167	17	10%
THEFT OF MOTOR VEHICLES	6	10	-4	-40%
VIOLENCE OFFENCES	87	69	18	26%
Sum:	444	420	24	6%

No of Resolved Outcome Crimes	Detection Rate (Past 12 Months)
1	8%
4	13%
14	20%
2	0%
18	86%
5	63%
2	40%
1	33%
3	18%
52	28%
2	33%
29	33%
133	30%



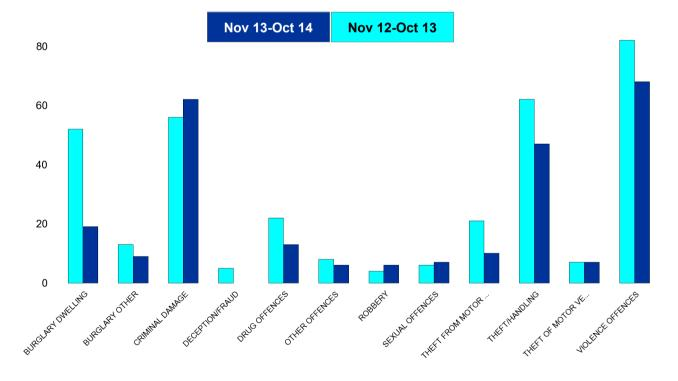
Kettering Town Forum Report

Pipers Hill

HO Group	No of Crimes (Nov 13-Oct 14)	No of Crimes (Nov 12-Oct 13)	+/- Crime	% Change
BURGLARY DWELLING	19	52	-33	-63%
BURGLARY OTHER	9	13	-4	-31%
CRIMINAL DAMAGE	62	56	6	11%
DECEPTION/FRAUD	0	5	-5	-100%
DRUG OFFENCES	13	22	-9	-41%
OTHER OFFENCES	6	8	-2	-25%
ROBBERY	6	4	2	50%
SEXUAL OFFENCES	7	6	1	17%
THEFT FROM MOTOR VEHICLES	10	21	-11	-52%
THEFT/HANDLING	47	62	-15	-24%
THEFT OF MOTOR VEHICLES	7	7	0	0%
VIOLENCE OFFENCES	68	82	-14	-17%
Sum:	254	338	-84	-25%

No of Resolved Outcome Crimes	Detection Rate (Past 12 Months)
3	16%
0	0%
8	13%
0	0%
12	92%
3	50%
1	17%
4	57%
1	10%
13	28%
0	0%
18	26%
63	25%



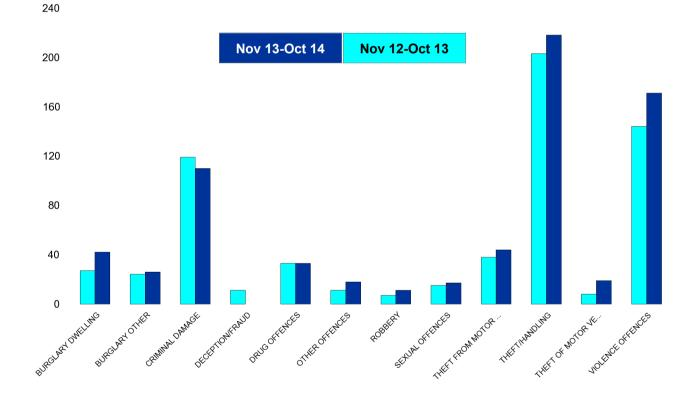


Kettering Town Forum Report

St Michaels and Wicksteed

HO Group	No of Crimes (Nov 13-Oct 14)	No of Crimes (Nov 12-Oct 13)	+/- Crime	% Change
BURGLARY DWELLING	42	27	15	56%
BURGLARY OTHER	26	24	2	8%
CRIMINAL DAMAGE	110	119	-9	-8%
DECEPTION/FRAUD	0	11	-11	-100%
DRUG OFFENCES	33	33	0	0%
OTHER OFFENCES	18	11	7	64%
ROBBERY	11	7	4	57%
SEXUAL OFFENCES	17	15	2	13%
THEFT FROM MOTOR VEHICLES	44	38	6	16%
THEFT/HANDLING	218	203	15	7%
THEFT OF MOTOR VEHICLES	19	8	11	138%
VIOLENCE OFFENCES	171	144	27	19%
Sum:	709	640	69	11%

No of Resolved Outcome Crimes	Detection Rate (Past 12 Months)
3	7%
0	0%
22	20%
0	0%
31	94%
11	61%
3	27%
3	18%
2	5%
62	28%
4	21%
60	35%
201	28%

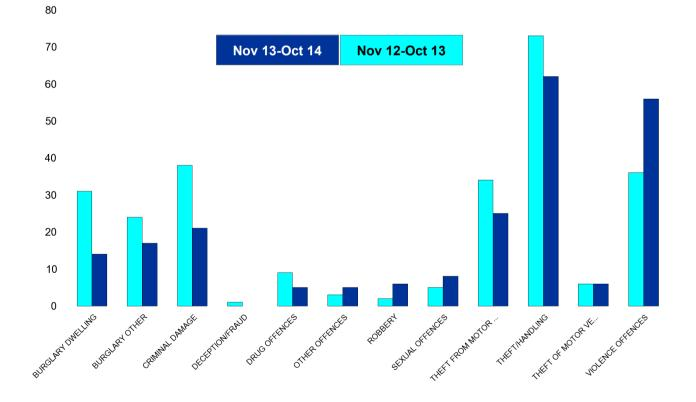


Kettering Town Forum Report

St Peters

HO Group	No of Crimes (Nov 13-Oct 14)	No of Crimes (Nov 12-Oct 13)	+/- Crime	% Change
BURGLARY DWELLING	14	31	-17	-55%
BURGLARY OTHER	17	24	-7	-29%
CRIMINAL DAMAGE	21	38	-17	-45%
DECEPTION/FRAUD	0	1	-1	-100%
DRUG OFFENCES	5	9	-4	-44%
OTHER OFFENCES	5	3	2	67%
ROBBERY	6	2	4	200%
SEXUAL OFFENCES	8	5	3	60%
THEFT FROM MOTOR VEHICLES	25	34	-9	-26%
THEFT/HANDLING	62	73	-11	-15%
THEFT OF MOTOR VEHICLES	6	6	0	0%
VIOLENCE OFFENCES	56	36	20	56%
Sum:	225	262	-37	-14%

No of Resolved Outcome Crimes	Detection Rate (Past 12 Months)
2	14%
1	6%
4	19%
0	0%
4	80%
4	80%
3	50%
0	0%
1	4%
16	26%
1	17%
21	38%
57	25%

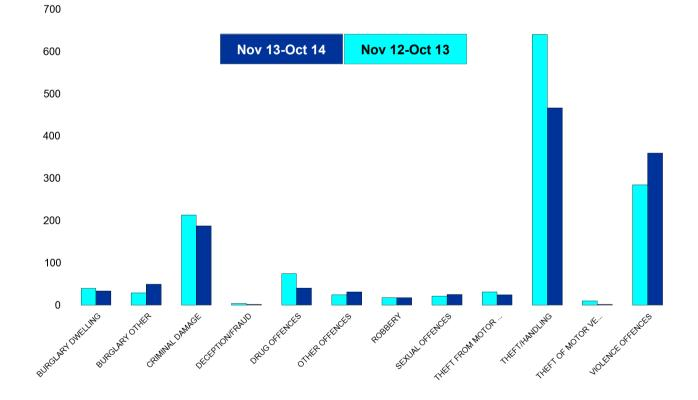


Kettering Town Forum Report

William Knibb

HO Group	No of Crimes (Nov 13-Oct 14)	No of Crimes (Nov 12-Oct 13)	+/- Crime	% Change
BURGLARY DWELLING	33	39	-6	-15%
BURGLARY OTHER	49	29	20	69%
CRIMINAL DAMAGE	187	213	-26	-12%
DECEPTION/FRAUD	1	4	-3	-75%
DRUG OFFENCES	40	74	-34	-46%
OTHER OFFENCES	31	24	7	29%
ROBBERY	17	17	0	0%
SEXUAL OFFENCES	25	21	4	19%
THEFT FROM MOTOR VEHICLES	24	31	-7	-23%
THEFT/HANDLING	466	640	-174	-27%
THEFT OF MOTOR VEHICLES	1	10	-9	-90%
VIOLENCE OFFENCES	359	284	75	26%
Sum:	1233	1386	-153	-11%

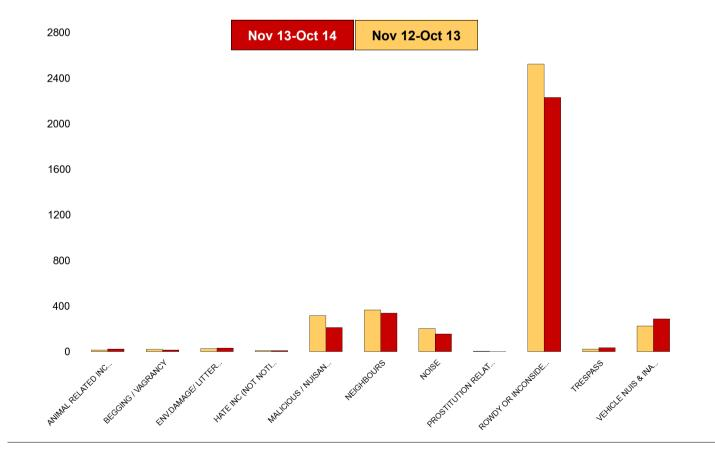
No of Resolved Outcome Crimes	Detection Rate (Past 12 Months)
3	9%
5	10%
48	26%
1	100%
37	93%
23	74%
7	41%
5	20%
1	4%
198	42%
2	200%
146	41%
476	39%



Kettering Town Forum Report

Kettering Town SCT - ASB

NSIR Closing Cat. 1 Desc	No of Incidents (Nov 13-Oct 14)	No of Incidents (Nov 12-Oct 13)	+/- Incidents	% Change Incidents
ANIMAL RELATED INC ANTI-SOCIAL	23	16	7	44%
BEGGING / VAGRANCY	15	20	-5	-25%
ENV.DAMAGE/ LITTER/ NEEDLES	31	27	4	15%
HATE INC (NOT NOTIFIABLE CRIME	9	9	0	0%
MALICIOUS / NUISANCE COMMS	211	316	-105	-33%
NEIGHBOURS	340	367	-27	-7%
NOISE	156	203	-47	-23%
PROSTITUTION RELATED ACTIVITY	1	4	-3	-75%
ROWDY OR INCONSIDERATE BEHAV	2232	2523	-291	-12%
TRESPASS	36	24	12	50%
VEHICLE NUIS & INAPPROP VEH US	287	227	60	26%
Sum:	3341	3736	-395	-11%

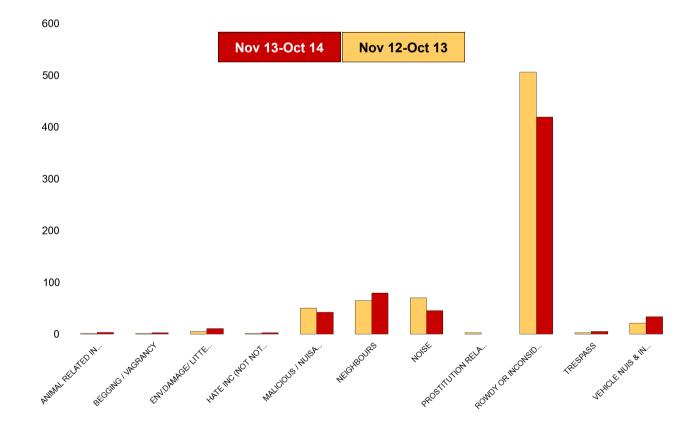


Dated: 03 NOV 2014 13:48

Kettering Town Forum Report

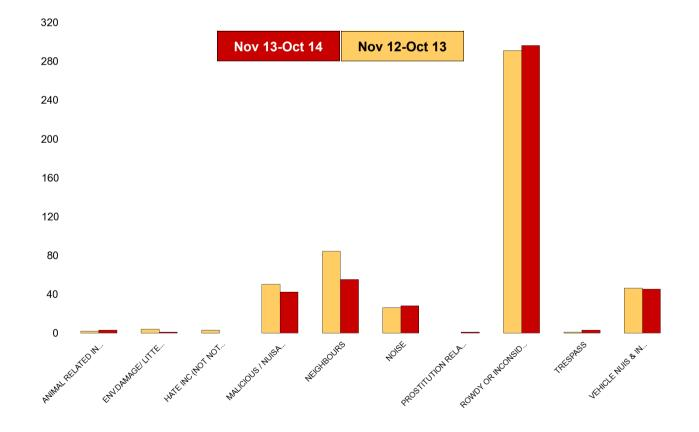
All Saints

NSIR Closing Cat. 1 Desc	No of Incidents (Nov 13-Oct 14)	No of Incidents (Nov 12-Oct 13)	+/- Incidents	% Change Incidents
ANIMAL RELATED INC ANTI-SOCIAL	3	1	2	200%
BEGGING / VAGRANCY	2	1	1	100%
ENV.DAMAGE/ LITTER/ NEEDLES	10	5	5	100%
HATE INC (NOT NOTIFIABLE CRIME	2	1	1	100%
MALICIOUS / NUISANCE COMMS	42	50	-8	-16%
NEIGHBOURS	79	64	15	23%
NOISE	45	70	-25	-36%
PROSTITUTION RELATED ACTIVITY	0	2	-2	-100%
ROWDY OR INCONSIDERATE BEHAV	419	506	-87	-17%
TRESPASS	5	2	3	150%
VEHICLE NUIS & INAPPROP VEH US	33	21	12	57%
Sum:	640	723	-83	-11%



Avondale Grange

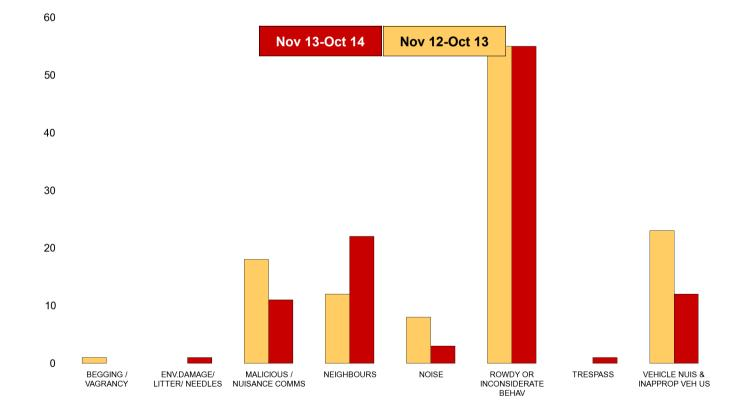
NSIR Closing Cat. 1 Desc	No of Incidents (Nov 13-Oct 14)	No of Incidents (Nov 12-Oct 13)	+/- Incidents	% Change Incidents
ANIMAL RELATED INC ANTI-SOCIAL	3	2	1	50%
ENV.DAMAGE/ LITTER/ NEEDLES	1	4	-3	-75%
HATE INC (NOT NOTIFIABLE CRIME	0	3	-3	-100%
MALICIOUS / NUISANCE COMMS	42	50	-8	-16%
NEIGHBOURS	55	84	-29	-35%
NOISE	28	26	2	8%
PROSTITUTION RELATED ACTIVITY	1	0	1	0%
ROWDY OR INCONSIDERATE BEHAV	296	291	5	2%
TRESPASS	3	1	2	200%
VEHICLE NUIS & INAPPROP VEH US	45	46	-1	-2%
Sum:	474	507	-33	-7%



Kettering Town Forum Report

Brambleside

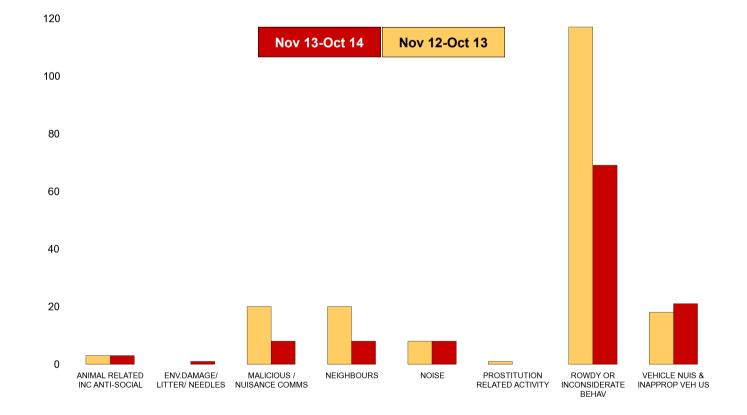
NSIR Closing Cat. 1 Desc	No of Incidents (Nov 13-Oct 14)	No of Incidents (Nov 12-Oct 13)	+/- Incidents	% Change Incidents
BEGGING / VAGRANCY	0	1	-1	-100%
ENV.DAMAGE/ LITTER/ NEEDLES	1	0	1	0%
MALICIOUS / NUISANCE COMMS	11	18	-7	-39%
NEIGHBOURS	22	12	10	83%
NOISE	3	8	-5	-63%
ROWDY OR INCONSIDERATE BEHAV	55	55	0	0%
TRESPASS	1	0	1	0%
VEHICLE NUIS & INAPPROP VEH US	12	23	-11	-48%
Sum:	105	117	-12	-10%



Kettering Town Forum Report

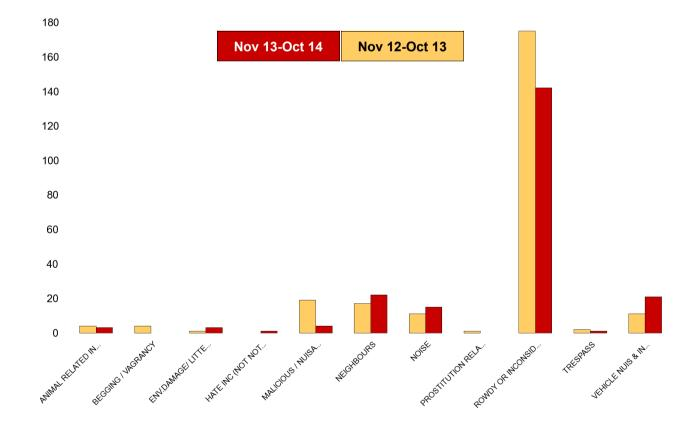
Ise Lodge

NSIR Closing Cat. 1 Desc	No of Incidents (Nov 13-Oct 14)	No of Incidents (Nov 12-Oct 13)	+/- Incidents	% Change Incidents
ANIMAL RELATED INC ANTI-SOCIAL	3	3	0	0%
ENV.DAMAGE/ LITTER/ NEEDLES	1	0	1	0%
MALICIOUS / NUISANCE COMMS	8	20	-12	-60%
NEIGHBOURS	8	20	-12	-60%
NOISE	8	8	0	0%
PROSTITUTION RELATED ACTIVITY	0	1	-1	-100%
ROWDY OR INCONSIDERATE BEHAV	69	117	-48	-41%
VEHICLE NUIS & INAPPROP VEH US	21	18	3	17%
Sum:	118	187	-69	-37%



Northfield

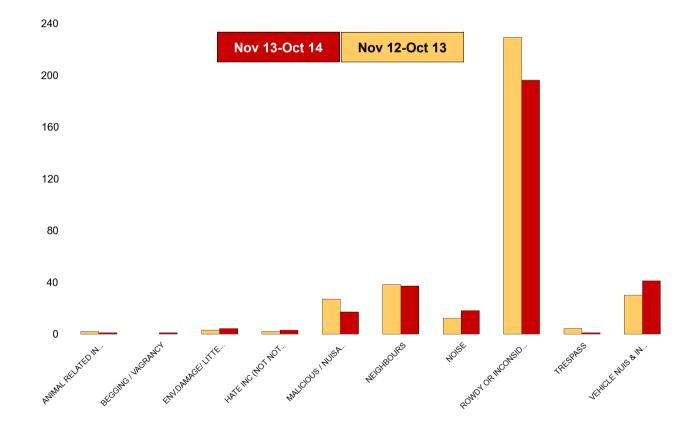
NSIR Closing Cat. 1 Desc	No of Incidents (Nov 13-Oct 14)	No of Incidents (Nov 12-Oct 13)	+/- Incidents	% Change Incidents
ANIMAL RELATED INC ANTI-SOCIAL	3	4	-1	-25%
BEGGING / VAGRANCY	0	4	-4	-100%
ENV.DAMAGE/ LITTER/ NEEDLES	3	1	2	200%
HATE INC (NOT NOTIFIABLE CRIME	1	0	1	0%
MALICIOUS / NUISANCE COMMS	4	19	-15	-79%
NEIGHBOURS	22	17	5	29%
NOISE	15	11	4	36%
PROSTITUTION RELATED ACTIVITY	0	1	-1	-100%
ROWDY OR INCONSIDERATE BEHAV	142	175	-33	-19%
TRESPASS	1	2	-1	-50%
VEHICLE NUIS & INAPPROP VEH US	21	11	10	91%
Sum:	212	245	-33	-13%



Kettering Town Forum Report

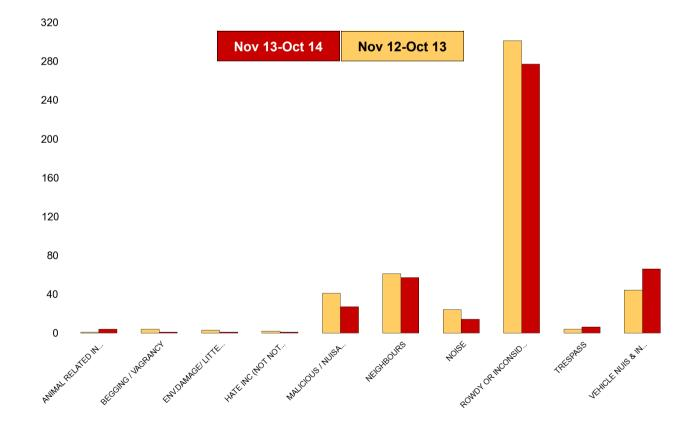
Pipers Hill

NSIR Closing Cat. 1 Desc	No of Incidents (Nov 13-Oct 14)	No of Incidents (Nov 12-Oct 13)	+/- Incidents	% Change Incidents
ANIMAL RELATED INC ANTI-SOCIAL	1	2	-1	-50%
BEGGING / VAGRANCY	1	0	1	0%
ENV.DAMAGE/ LITTER/ NEEDLES	4	3	1	33%
HATE INC (NOT NOTIFIABLE CRIME	3	2	1	50%
MALICIOUS / NUISANCE COMMS	17	27	-10	-37%
NEIGHBOURS	37	38	-1	-3%
NOISE	18	12	6	50%
ROWDY OR INCONSIDERATE BEHAV	196	229	-33	-14%
TRESPASS	1	4	-3	-75%
VEHICLE NUIS & INAPPROP VEH US	41	30	11	37%
Sum:	319	347	-28	-8%



St Michaels and Wicksteed

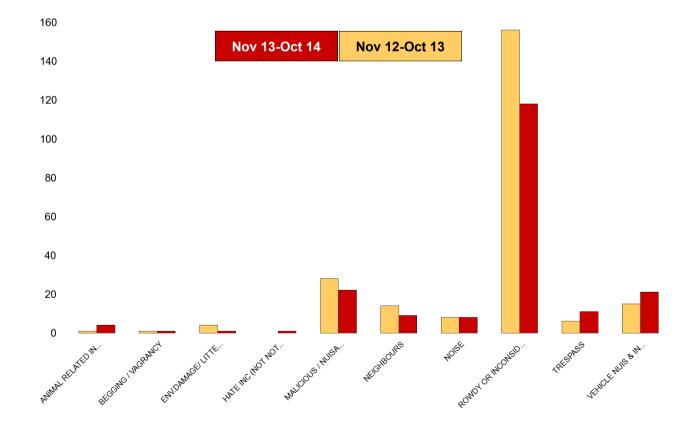
NSIR Closing Cat. 1 Desc	No of Incidents (Nov 13-Oct 14)	No of Incidents (Nov 12-Oct 13)	+/- Incidents	% Change Incidents
ANIMAL RELATED INC ANTI-SOCIAL	4	1	3	300%
BEGGING / VAGRANCY	1	4	-3	-75%
ENV.DAMAGE/ LITTER/ NEEDLES	1	3	-2	-67%
HATE INC (NOT NOTIFIABLE CRIME	1	2	-1	-50%
MALICIOUS / NUISANCE COMMS	27	41	-14	-34%
NEIGHBOURS	57	61	-4	-7%
NOISE	14	24	-10	-42%
ROWDY OR INCONSIDERATE BEHAV	277	301	-24	-8%
TRESPASS	6	4	2	50%
VEHICLE NUIS & INAPPROP VEH US	66	44	22	50%
Sum:	454	485	-31	-6%



Kettering Town Forum Report

St Peters

NSIR Closing Cat. 1 Desc	No of Incidents (Nov 13-Oct 14)	No of Incidents (Nov 12-Oct 13)	+/- Incidents	% Change Incidents
ANIMAL RELATED INC ANTI-SOCIAL	4	1	3	300%
BEGGING / VAGRANCY	1	1	0	0%
ENV.DAMAGE/ LITTER/ NEEDLES	1	4	-3	-75%
HATE INC (NOT NOTIFIABLE CRIME	1	0	1	0%
MALICIOUS / NUISANCE COMMS	22	28	-6	-21%
NEIGHBOURS	9	14	-5	-36%
NOISE	8	8	0	0%
ROWDY OR INCONSIDERATE BEHAV	118	156	-38	-24%
TRESPASS	11	6	5	83%
VEHICLE NUIS & INAPPROP VEH US	21	15	6	40%
Sum:	196	233	-37	-16%



William Knibb

NSIR Closing Cat. 1 Desc	No of Incidents (Nov 13-Oct 14)	No of Incidents (Nov 12-Oct 13)	+/- Incidents	% Change Incidents
ANIMAL RELATED INC ANTI-SOCIAL	2	2	0	0%
BEGGING / VAGRANCY	10	9	1	11%
ENV.DAMAGE/ LITTER/ NEEDLES	9	7	2	29%
HATE INC (NOT NOTIFIABLE CRIME	1	1	0	0%
MALICIOUS / NUISANCE COMMS	38	63	-25	-40%
NEIGHBOURS	51	57	-6	-11%
NOISE	17	36	-19	-53%
ROWDY OR INCONSIDERATE BEHAV	660	693	-33	-5%
TRESPASS	8	5	3	60%
VEHICLE NUIS & INAPPROP VEH US	27	19	8	42%
Sum:	823	892	-69	-8%

